
# Figure out the facts

What does the Nutrition Facts table tell you about this packaged food?

1	TA714 :-	41		-:2	
1.	vviiat 18	une	serving	Size:	

- 2. How many Calories are in one serving? \_\_\_\_\_
- 3. How many grams of fat are in one serving? \_\_\_\_\_
- 4. Circle one nutrient on the Nutrition Facts table that is important to you. Circle the % Daily Value for this nutrient.
- 5. Decide if you want to get *less* or *more* of the nutrient you have circled:
  - ☐ **Get less of** this nutrient (Hint: Choose packaged foods with a *low* % Daily Value.)
  - ☐ **Get more of** this nutrient (Hint: Choose packaged foods with a *high* % Daily Value.)
- 6. Is this food a good choice for you?
  - ☐ Yes Why?\_\_\_\_\_
  - □ No Why?\_\_\_\_\_



## **Nutrition Facts**

		4010	
Per 1 cup	(250 m	L)	
Amount		% Da	ily Value
Calories 1	130		
Fat 3 g			5 %
Saturate + Trans	_		10 %
Cholester	<b>ol</b> 10 n	ng	
Sodium 4	50 mg		19 %
Carbohyd	rate 18	3 g	6 %
Fibre 1 g	]		4 %
Sugars 4	l g		
Protein 8	g		
Vitamin A	25 %	Vitamin C	2%
Calcium	20 %	Iron	6%





Activity Sheet #1

www.healthyeatingisinstore.ca



ASSOCIATION CANADIENNE DU DIABÈTE

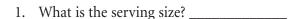
ENNE

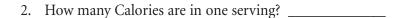
### ADVISORY COMMITTEE:

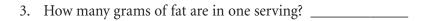
- Canadian Council of Food & Nutrition Canadian Council of Grocery Distributors Canadian Home Economics Association
- Canadian Public Health Association Consumers' Association of Canada Food and Consumer Products of Canada
- Heart and Stroke Foundation of Canada Health Check™ Program Kraft Canada Inc. Shop Smart Tours Inc.

# Figure out the facts

# What does the Nutrition Facts table tell you about this packaged food?









4. Circle one nutrient on the Nutrition Facts table that is important to you. Circle the % Daily Value for this nutrient.

5.	. Decide if you want to get less or more of the	nutrient you have
	circled:	

- ☐ **Get less of** this nutrient (Hint: Choose packaged foods with a *low* % Daily Value.)
- ☐ **Get more of** this nutrient (Hint: Choose packaged foods with a *high* % Daily Value.)
- 6. Is this food a good choice for you?
  - ☐ Yes Why?\_\_\_\_\_

Nutrition	<b>Facts</b>
Per	

	ď	% Daily Value
		%
Q	g I	%
	mg	
r	ng	%
ite	g	%
g		%
g		
g		
%	Vitami	n C %
%	Iron	%
	ri <b>te</b> g g g	g g mg mg mte g g g g g y Vitami



Activity Sheet #2

www.healthyeatingisinstore.ca



ASSOCIATION CANADIENNE ASSOCIATION DU DIABÈTE

- Canadian Council of Food & Nutrition Canadian Council of Grocery Distributors Canadian Home Economics Association
- Canadian Public Health Association Consumers' Association of Canada Food and Consumer Products of Canada
- Heart and Stroke Foundation of Canada Health Check™ Program
   Kraft Canada Inc.
   Shop Smart Tours Inc.

© 2005 Canadian Diabetes Association and Dietitians of Canada. Reprint permission not required.

# **Compare foods using percent Daily Value** (% Daily Value)

Use % Daily Value to decide which of these two yogurts is the better choice for you.









Nutrition Facts Per 3/4 cup (175 g)				
Amount	% Daily Value			
Calories 170				
<b>Fat</b> 10 g	15 %			
Saturated 6 g + Trans 1 g	35 %			
Cholesterol 30 n	ng			
Sodium 100 mg	4 %			
Carbohydrate 13	3 g 4 %			
Fibre 0 g	0 %			
Sugars 6 g				
Protein 7 g				
Vitamin A 10 %	Vitamin C 2%			
Calcium 25 %	Iron 0 %			

- 1. Circle the % Daily Value for fat on both Nutrition Facts tables shown above.
- 2. Shade in the % Daily Value for fat on each % Daily Value scale shown above.
- 3. What do you want to do with the fat?
- ☐ I want to get *less* of this nutrient. (Hint: Choose packaged foods with a *low* % Daily Value.)
- ☐ I want to get *more* of this nutrient. (Hint: Choose packaged foods with a *high* % Daily Value.)
  - 4. Which yogurt is the better choice for you?
  - ☐ Yogurt A Why?
  - ☐ Yogurt B Why?



Activity Sheet #3

www.healthyeatingisinstore.ca



- Canadian Council of Food & Nutrition Canadian Council of Grocery Distributors Canadian Home Economics Association
- Canadian Public Health Association Consumers' Association of Canada Food and Consumer Products of Canada
- Heart and Stroke Foundation of Canada Health Check™ Program
   Kraft Canada Inc.
   Shop Smart Tours Inc.

# **Compare foods using percent Daily Value** (% Daily Value)

Use % Daily Value to decide which of these two packaged foods is the better choice for you.

## Food A

Nutritio	n F	acts	
Per			
Amount		% E	Daily Value
Calories			
<b>Fat</b> g			%
Saturated		g	%
+ Trans	g		/0
Cholesterol		mg	
Sodium	n	ng	%
Carbohydra	ite	g	%
Fibre	g		%
Sugars	g		
Protein	g		
Vitamin A	%	Vitamin (	C %
Calcium	%	Iron	%



## Food B

<b>Nutrition Facts</b>				
Per				
Amount	%	Daily Value		
Calories				
<b>Fat</b> g		%		
Saturated + Trans	g g	%		
Cholestero	l mg			
Sodium	mg	%		
Carbohydra	ate g	%		
Fibre	g	%		
Sugars	g			
Protein	g			
Vitamin A	% Vitamin	C %		
Calcium	% Iron	%		

- 1. Choose one nutrient that is important to you.
- 2. Circle this nutrient and its % Daily Value on both Nutrition Facts tables shown above.
- 3. Shade in the % Daily Value for this nutrient on each % Daily Value scale shown above.
- 4. What do you want to do with the nutrient you have circled?
  - ☐ I want to get *less* of this nutrient. (Hint: Choose packaged foods with a *low* % Daily Value.)
  - ☐ I want to get *more* of this nutrient. (Hint: Choose packaged foods with a *high* % Daily Value.)
    - 5. Which food is the better choice for you?
    - ☐ Food A Why?\_\_\_\_\_
    - ☐ Food B Why?



Faites provision de saine alimentation

**Activity Sheet #4** 

www.healthyeatingisinstore.ca



- Canadian Council of Food & Nutrition Canadian Council of Grocery Distributors Canadian Home Economics Association
- Canadian Public Health Association Consumers' Association of Canada Food and Consumer Products of Canada
- Heart and Stroke Foundation of Canada Health Check™ Program
   Kraft Canada Inc.
   Shop Smart Tours Inc.

# Serve it up or serve it down!

If you eat the serving size shown on the Nutrition Facts table, you will get the amount of Calories and nutrients that are listed.

What happens if you eat less or more than the serving size shown?

- 1. Choose one packaged food.
- 2. Choose a nutrient on the Nutrition Facts table that is important to you. Write the name of this nutrient on the chart shown below.
- Write the serving size, Calories and % Daily Value (or g/mg) shown on your package in the "Serving size on the package" column on the chart.
- 4. Fill in the new serving size, Calories and % Daily Value (or g/mg) for "Half a serving" and for a "Double serving" on the chart.
- 5. Which serving size is the best choice for you? Why?







Nutrient	Serving size on the package	<b>Half a serving</b> (Hint: Divide by 2)	<b>Double serving</b> (Hint: Multiply by 2)
Serving size			
Calories			
% Daily Value	%	%	%
Amount in g or mg	g or mg	g or mg	g or mg



**Activity Sheet #5** 

www.healthyeatingisinstore.ca



- Canadian Council of Food & Nutrition
   Canadian Council of Grocery Distributors
   Canadian Home Economics Association
- Canadian Public Health Association Consumers' Association of Canada Food and Consumer Products of Canada
- Heart and Stroke Foundation of Canada Health Check™ Program
   Kraft Canada Inc.
   Shop Smart Tours Inc.

# Plan meals with carbohydrate in mind

## A packaged food activity for people with diabetes

- 1. Choose a few packaged foods for breakfast and list them in the first column in the chart below. Don't forget to include foods such as sugar, jam and margarine.
- 2. Look at the Nutrition Facts table on each food package.
- 3. Write the grams of carbohydrate for each food you have chosen in the "Breakfast number 1" column in the chart below.
- 4. Add up the grams of carbohydrate and write the total in the chart below.
- 5. Choose a few packaged foods for another breakfast. Repeat steps 2, 3 and 4 to fill in the "Breakfast number 2" columns in the chart below.

			\			
Nutrition Facts						
Per 1 cup (55 g)						
Amount		% Dai	ily Value			
Calories 2	20					
Fat 2 g			3 %			
Saturated + Trans		0 %				
Cholesterol 0 mg						
<b>Sodium</b> 270 mg <b>11</b> %						
Carbohydrate 44 g 15 %						
Fibre 8 g			32 %			
Sugars 1	Sugars 16 g					
Protein 6	9					
Vitamin A	0 %	Vitamin C	0%			
Calcium	4 %	Iron	60%			

Break	fast #1	Breakfast #2	
Packaged food	Carbohydrate	Packaged food	Carbohydrate
1	g	1	g
2	g	2	g
3	g	3	g
4	g	4	g
5	g	5	g
6	g	6	g
Total grams of carbohydrate	Total:g	Total grams of carbohydrate	Total:g



6. Compare your two breakfasts. Did you meet your carbohydrate goal at each breakfast? If not, what changes would you make?

**Activity Sheet #6** 

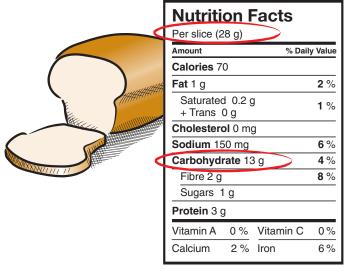
www.healthyeatingisinstore.ca



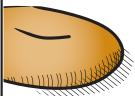
- Canadian Council of Food & Nutrition Canadian Council of Grocery Distributors Canadian Home Economics Association
- Canadian Public Health Association Consumers' Association of Canada Food and Consumer Products of Canada
- Heart and Stroke Foundation of Canada Health Check™ Program
   Kraft Canada Inc.
   Shop Smart Tours Inc.

# Compare the facts for carbohydrate

# A packaged food activity for people with diabetes



Nutrition Facts				
Per bagel (	89 g)			
Amount		% Da	ily Value	
Calories 2	50			
Fat 3 g			5 %	
	Saturated 0.3 g + Trans 0.3 g			
Cholesterol 0 mg				
Sodium 470 mg			20 %	
Carbohyd	rate 47	g 🤇	16 %	
Fibre 3 g			12 %	
Sugars 3	3 g			
Protein 8 g				
Vitamin A	0 %	Vitamin C	0%	
Calcium	2 %	Iron	20 %	



- 1. Look at the Nutrition Facts table for bread.
- 2. In the "Bread" column in the chart below:
  - Write in the serving size shown on the package.
  - Write in the serving size you would eat.
- 3. Figure out how many grams of carbohydrate there are in the serving size that you would eat. Fill in this number on the chart. (Hint: If you are eating half a serving, divide by 2. If you are eating a double serving, multiply by 2.)
- 4. Look at the Nutrition Facts table for the bagel. Repeat steps 2 and 3 to fill in the "Bagel" column in the chart below.

Packaged food	Bread	Bagel	
Serving size on package	slice (weight)	bagel (weight)	
Serving size you would eat	slice(s)	bagel(s)	
Grams of carbohydrate in the serving size you would eat	g	g	



5. Does the serving size you would eat have the right amount of carbohydrate for you to control your blood glucose level? Do you need to make any changes to the serving size you would eat?

**Activity Sheet #7** 

www.healthyeatingisinstore.ca



ASSOCIATION CANADIENNE DU DIABÈTE

ADVISORY

- Canadian Public Health Association Consumers' Association of Canada Food and Consumer Products of Canada
- Heart and Stroke Foundation of Canada Health Check™ Program Kraft Canada Inc. Shop Smart Tours Inc.

# Carbohydrate counter for serving size

# A packaged food activity for people with diabetes

If you eat the serving size shown on the Nutrition Facts table, you will get the amount of carbohydrate that is listed.

## What happens if you eat less or more than the serving size shown?

- 1. Choose one packaged food.
- 2. On the chart below:
  - Write the serving size and grams of carbohdyrate shown on your package in the "Serving size on the package" column.
  - Fill in the new serving size and grams of carbohydrate for "Half a serving" and for a "Double serving."
  - Fill in the new serving size and grams of carbohydrate for "Other serving size," if necessary.



	Serving size on the package	<b>Half a serving</b> (Hint: Divide by 2)	<b>Double serving</b> (Hint: Multiply by 2)	Other serving size
Serving size				
Carbohydrate	g	g	g	g



3. What serving size should you choose to control your blood glucose level? Why?

### **Activity Sheet #8**

www.healthyeatingisinstore.ca



ASSOCIATION CANADIENNE DU DIABÈTE

### **ADVISORY COMMITT**

- Canadian Council of Food & Nutrition Canadian Council of Grocery Distributors Canadian Home Economics Association
- Canadian Public Health Association Consumers' Association of Canada Food and Consumer Products of Canada
- Heart and Stroke Foundation of Canada Health Check™ Program Kraft Canada Inc. Shop Smart Tours Inc.

© 2005 Canadian Diabetes Association and Dietitians of Canada. Reprint permission not required.